115a Identification of Harriers

Put your logo here

IDENTIFICATION OF ADULTS AND JUVENILES OF HEN HARRIER AND MONTAGU'S HARRIER

ADULT MALE

Adult male can be separated by pattern of wings and vent.



Hen Harrier. Male: without a dark band under wing coverts.



Montagu's Harrier. Male: with a dark band under wing coverts.




Hen Harrier. Male: unstreaked vent.




Montagu's Harrier. Male: streaked vent.

ADULT FEMALE AND JUVENILE Adult female and juvenile can be separated by wing formula and emargination of the 9th primary.



Hen Harrier. Female: length of 10th primary between 5th and 6th.



Montagu's Harrier. Female: length of 10th primary similar to 6th.



Hen Harrier. Female: the beginning of emargination of 9th primary hidden by primary coverts.




Montagu's Harrier. Female: the beginning of emargination of 9th primary is not hidden by primary coverts.

115a Identification of Harriers

Put your logo here

ADULT FEMALE

Adult females can be separated by facial pattern.



Hen Harrier. Female: whitish area behind the eye (1) usually poorly pronounced; ear-coverts (2) without a solid dark patch.



Montagu's Harrier. Female: whitish area behind the eye (1) usually well pronounced; ear -coverts (2) with a solid dark patch.

JUVENILE

Juvenile can be separated by pattern of breast.



Hen Harrier. Juvenile: streaked breast.



Montagu's Harrier. Juvenile: unstreaked breast.